JAHRE | YEARS

9

Summer New Items 2019



Your Märklin YouTube Channel

Many helpful tips and explanation videos that can be called up at any time!

Often a few pictures say more than a thousand words. Based on this assumption many helpful tips await you on the newly created Märklin YouTube channel. At https://www.youtube.com/maerklin-gp

Have a look right now.

Many Tips about the CS3, Mobile Station, Signals, Turnouts, Setup and, and, and...



Märklin Instructions – Controlling turnouts digitally with the CS3

Editorial

Dear Märklin Fans,

For some people our hobby seems like an anachronism. Yet there is an almost incomprehensible number of model railroad enthusiasts, who spend their free time with patience, sophistication, and devotion – remarkable – in view of the otherwise spreading impatience and decreasing attention spans in the population.

The model railroader is also not a bizarre oddity. He is extremely eager for contact and communicative. In hardly any other hobby area, is there such an exchange of tips and suggestions among like-minded people, whether it is in clubs, at events, or on the Internet.

Therefore, it is not surprising that we are also taking our place and that we want to share our summer new items with you live in an online presentation.

At www.youtube.de/maerklin-gp, you can of course once again start the online streaming at any time.

Enjoy our summer new items for 2019. Many model highlights in the scales of H0, Z Gauge, and 1 Gauge are waiting to be discovered by you.

Instructions – 2 Mobile Station units on a layout

We hope you will have a lot of fun with our summer new items for 2019.

Your Märklin Team



p.s. We are offering many other pieces of information or visual and acoustic highlights with our Märklin AR app. Simply look for this logo!



Creating a track plan for an H0 model railroad --Instructions for the Märklin CS3

Test our new Märklin YouTube channel

Contents

MHI Exclusive H0	3
Но	12
Accessories H0	22
Start up Club	<mark>23</mark>
Märklin Magazin Annual H0 Car	23
Märklin Magazin Annual Z Gauge Car	
MHI Exclusive Z Gauge	
Z Gauge	
Presentation of Märklin 1 Gauge	
1 Gauge	
Märklin Store	
Explanations of Symbols	31
Index to the Item Numbers	31
Warranty Conditions	
Imprint	



39902 Class 290 Diesel Locomotive

Märklin is once again setting a new innovative milestone for model railroading with this technical treat. Realized in a sturdy, reliable class 290, with these summer new items a **locomotive engineer that can turn** takes on his duties driving the locomotive.

Equipped with swing control, this locomotive engineer turns in the **positions "continuous run – switching run – stop".**

Realized in a class 290 that is almost indispensable and characterized by long switching service, the result is not only a new technical highlight, but also a new visually impressive switching delight.

Prototype: German Railroad, Inc. (DB AG), Motive Power Business Area, class 290 heavy diesel switch engine. "Chinese Red" basic paint scheme. Without railings on the sides. The locomotive looks as it did around 1995.

Model: The locomotive engineer turns in the direction of travel and looks out the window when the locomotive is stopped. The locomotive has the new Telex couplers and cab lighting. The locomotive has an mfx+ digital decoder and extensive sound functions. It also has controlled high-efficiency propulsion, centrally mounted. 4 axles powered through cardan shafts. Traction tires. The triple headlights and dual red marker lights change over with the direction of travel, will work in conventional operation, and can be controlled digitally. The headlights at Locomotive Ends 2 and 1 can be turned off separately in digital operation. When the headlights are turned off at both ends, then the double "A" light function is on. Maintenance-free warm white LEDs are used for the lighting. The cab details are shown in relief. The locomotive has separately applied metal grab irons and handrails. Add-on steps to the engineer's cab can be installed on the locomotive for larger radius curves. Length over the buffers 16.4 cm / 6-7/16".

The lean innovation: Equipped with the patented, compact Telex couplers

Highlights:

- Telex couplers front and rear.
- Faded basic paint scheme.
- World of Operation mfx+ decoder.
- Extensive sound functions.

290 163-5

This model can be found in a DC version without Telex couplers in the Trix HO assortment under item number 22902.

AR

One-time series.

Locomotive engineer who turns and cab lighting included for the first time New Telex couplers included Prototypically faded and weathered

Digital Functions	CU MS MS2 CS1 CS2-3		CS2-3
Headlight(s)		Letting off Air	
Telex coupler on the front		Station Announcements	
Diesel locomotive op. sounds		Warning announcement	
Horn		Cab chatter	
Telex coupler on the rear		Window	
Direct control		Train radio	
Headlight(s): Cab2 End		Sanding	
Switching maneuver			
Headlight(s): Cab1 End			
Sound of squealing brakes off			
Blower motors			
Conductor's Whistle			
Engineer's cab lighting			
Replenishing fuel			
Rail Joints			
Brake Compressor			

Who is looking out of the window?

08

始盼



This model is being produced in a one-time series only for the Märklin Dealer Initiative (MHI). 5 years warranty on all MHI/Exclusiv items and club items (Märklin Insider and Trix Club) starting in 2012. See page 31 for warranty terms, age information, and warnings.

MHI Exclusive



•••• V ***

48063 "Transwaggon" Sliding Wall Boxcar Set

Prototype: Set with three 4-axle type Habins 12 sliding wall boxcars. Privately owned cars painted and lettered for the firm Transwaggon GmbH, Hamburg, Germany, used on the German Railroad, Inc. (DB AG). Extensively weathered. The cars look as they did around 2004.

Model: The cars have adjustable buffers and trucks. Extensive areas on the cars are weathered. The cars are partially equipped with operating levers for changing loads. All of the cars come individually packaged and there is a master package.

Length over the buffers per car 26.7 cm / 10-1/2". DC wheelset E700580.

All of the cars are extremely and extensively weathered

One-time series.

Highlights:

- ✓ Extensive variations in weathering.
- ✓ Different advertising on the cars.











37068 Class 80 Steam Locomotive

Prototype: Class 80 tank locomotive, formerly of the German Federal Railroad. Museum locomotive of the Heilbronn Railroad Museum. Lettered as road number 80 014 of the German Federal Railroad (DB). Era VI, as it currently looks in real life.

Model: The locomotive has an mfx+ digital decoder and extensive sound functions. It also has Telex couplers at both ends that can be controlled separately in digital operation. A locomotive engineer figure is included. The locomotive has controlled high-efficiency propulsion. 3 axles powered. Traction tires. The triple headlights change over with the direction of travel, will work in conventional operation, and can be controlled digitally. The locomotive has many separately applied details. This model is the version with a bell on the boiler, grab irons right and left on the smokebox door, a generator on the left side of the boiler, and steps on the water tanks. A booklet about the history of the locomotive is included. Length over the buffers 11.1 cm / 4-3/8".

Highlights:

- Locomotive engineer figure included.
- A booklet about the history of the locomotive included.
- New Telex couplers front and rear.

3rd locomotive of a 5-part series of museum locomotives.

One-time series.

Museum Locomotive First time with an mfx+ decoder and the new Telex couplers Many altered details

Digital Functions	CU MS 2	CS1 CS2-3	CS2-3
Headlight(s)	1.1.1		Replenishing fuel
Telex coupler on the front			Coupler sounds
Steam locomotive op. sounds			Bell
Locomotive whistle			Conductor's Whistle
Telex coupler on the rear			Rail Joints
Sound of squealing brakes off			Generator Sounds
Sound of coal being shoveled			
Whistle for switching maneuver			
Direct control			
Special Function			
Letting off Steam			
Grate Shaken			
Switching maneuver			
Replenishing fuel			
Air Pump			
Sanding			



This model is being produced in a one-time series only for the Märklin Dealer Initiative (MHI). 5 years warranty on all MHI/Exclusiv items and club items (Märklin Insider and Trix Club) starting in 2012. See page 31 for warranty terms, age information, and warnings.

MHI Exclusive



Road number 80 014 belongs to the powerful small switch engines of which 39 units were purchased by the DRG between 1927 and 1929 in its first standardization plan. These six-wheel locomotives with a high-performance boiler, soon known as "Bullis", were planned for switching service in large passenger yards. All of the locomotives survived World War II: 22 came to the DR (East Germany) and 17 remained with the DB. Starting in 1946, all later DB locomotives (80 005, 013-016, 028-039) were at the Nürnberg District. At the end of their career, the class 80 units were still in use only at Schweinfurt, and the last, road number 80 031, was retired there on April 15, 1964. Ten units were given a new chance as industrial locomotives at mines in North Rhine Westphalia and Lower Saxony. Among them was road number 80 014, which had been put into storage on April 20, 1959. The German Federal Railroad's central office in Minden sold the locomotive on July 8, 1959 to the firm Klöckner Mining Königsborn-Werne Inc. After an overhaul requested by Klöckner at the repair facility in Weiden, it was delivered to the mine railroad on December 2, 1959 after a test run and was given the following lettering: Klöckner-Werke AG Bergbau, Zeche Königsborn 2/5, Lok 5"/1228. With the establishment of Ruhr Coal, Inc. (RAG) in 1969 there was also successive uniform renumbering of the existing steam locomotives. Thus former road number 80 014 became "RAG D 721" on April 1, 1971. On January 1, 1972, road number D-721 had to be turned over to the mining pit Heinrich-Robert in Pelkum-Herringen. There it also proved itself until the arrival of four new Krauss-Maffei class M700C diesel locomotives in the spring of 1974.

On May 1, 1974, road number D-721 was put into storage, although it could have continued to run until 1977 based on its maintenance due dates. On July 2, 1974, the locomotive was purchased by German Federal Railroad manager Ulrich Kroll from Essen and was initially placed in the DGEG Railroad Museum in Bochum-Dahlhausen. Since the DGEG had just acquired a class 80 from RAG, Kroll let the English railroad collector Dr. Peter Beet have road number 80 014 for his railroad museum Steamtown Carnforth in the county of Lancashire.



Learn online about the entire history of this locomotive and how it became a museum locomotive at: https://www.maerklin.de/en/products/details/article/37068



39213 Class 213 Diesel Locomotive

Prototype: German Railroad Track Laying Company, Inc. (DBG) class 213 diesel locomotive. Road number 213 333-8. The locomotive looks as it did around 2012 to 2015.

Model: The locomotive has an mfx+ digital decoder and extensive sound functions. It also has controlled high-efficiency propulsion with a flywheel, centrally mounted. All 4 axles powered by cardan shafts. Traction tires. Triple headlights and dual red marker lights change over with the direction of travel, will work in conventional operation, and can be controlled digitally. The headlights at Locomotive End 2 and 1 can be turned off separately in digital operation. When the headlights are off at both ends of the locomotive, then the double "A" light function is on at both ends. The cab lighting can be controlled digitally. Maintenance-free warm white and red LEDs are used for the lighting. New Telex couplers are mounted on both ends of the locomotive and they can each be controlled separately

in digital operation. The locomotive has detailed buffer beams. Brake hoses that can be installed on the locomotive are included. Length over the buffers 14.1 cm / 5-9/16".

Highlights:


 New Telex couplers front and rear that can each be controlled separately in digital operation.

A freight car set with 4 cars to go with this locomotive is offered under item number 49969 exclusively for the MHI.

One-time series.

Digital Functions	MS CU	MS 2	CS1	CS2-3		
Headlight(s)					Switching maneuver	
Telex coupler on the front			F		Sound of Couplers Engaging	
Diesel locomotive op. sounds					Coupler sounds	
Horn			Г	I	Replenishing fuel	
Telex coupler on the rear			Г		Surrounding sounds	
Engineer's cab lighting					Grade crossing	
Headlight(s): Cab2 End			Г	I	Grade crossing	
Whistle for switching maneuver			Г		Surrounding sounds	
Headlight(s): Cab1 End						
Direct control			Г	I		
Sound of squealing brakes off			Г			
Blower motors						
Compressor						
Letting off Air		T	T	I		
Coupler procedure for uncoupling						
Sanding						

märklín MH





MHI Exclusive



•••• VI ** 15 +

49969 "Track Laying Group" Freight Car Set

Prototype: Four different cars painted and lettered for the German Railroad Track Laying Company, Inc. (DBG). A workshop car, a water car, and two four-axle type Facns dump cars. The cars look as they did around 2012 to 2015.

Model: The workshop car, based on a type BD3yg ("Umbauwagen" / "Rebuild Car"), can have current-conducting car connections installed, either the 7319 plug-in close coupling drawbar or the 72020 operating close couplers. The water car, based on a heavy oil tank car, has a separately applied platform and ladder on one end of the car. It also has separately applied steps on the sides and built-in footholds in the tank sheathing. The dump cars are very intricate in their construction and have numerous separately applied details. They also have etched brakeman's platforms with partially open gratings. Rotary slides and auxiliary chutes are separately applied.


Total length over the buffers approximately 65.5 cm / 25-3/4". DC wheelset E700580.

DC wheelsets for workshop car E700580 and E406240.

A diesel locomotive to go with this car set is offered under item number 39213 exclusively for the MHI.

One-time series.





márklín 11

This model is being produced in a one-time series only for the Märklin Dealer Initiative (MHI). 5 years warranty on all MHI/Exclusiv items and club items (Märklin Insider and Trix Club) starting in 2012. See page 31 for warranty terms, age information, and warnings.





EST Class 13 (241 A) Steam Locomotive

At the start of the Twenties, the French East Railroad (EST) urgently needed motive power unit to haul its heavy express trains on the line Paris – Belfort – Basle. The new locomotive was planned to haul a 700-ton train at a constant speed of 115 km/h / 72 mph on level track with a maximum speed of 120 km/h / 75 mph, which required a continuous performance of 2,720 horsepower. Even more ambitious was the requirement to pull 800 tons at 80 km/h / 50 mph on a 0.5% grade. Around 3,540 horsepower was necessary for this - an exorbitant level of performance for steam locomotives! A prototype delivered on January 17, 1926 by Fives-Lille with number 41.001 was the first time the "Mountain" 4-8-2 wheel arrangement was presented in Europe. In line with French practice, it was designed as a four-cylinder compound locomotive using de Glehn/du Bousquet principles with separately adjustable Heusinger valve gear for the high and low pressure running gear. After extensive testing, another 89 units were built between 1930

and 1934. They differed in several details from the prototype. Forty (40) units with road numbers 241 002-041 were delivered to the EST and 49 locomotives went to the ÉTAT. The prototype's road number was changed to 241 001. The class 241 A locomotives had a type of boiler new in Europe that was based on an American design with a large combustion chamber as well as Nicholson design thermal syphons. The boiler was fed water by means of an exhaust steam injector and two live steam injectors. The inner cylinders (low-pressure cylinders) worked on the offset driving wheel set and the external cylinders (high-pressure cylinders) worked on the second driving wheel set. A slide valve allowed high-pressure steam to reach the low-pressure cylinders during a start up or when greater performance was required. While the EST used their "Mountains" pulling heavy express trains on the routing Paris – Belfort – Mulhouse – Basle to bring vacationers bent on the mountains or starved for sun to

Switzerland or to Italy, the ÉTAT ensured the connection to the ships landing at Cherbourg or Le Havre from the USA or Great Britain. Yet, the ÉTAT was not happy with their "Mountains", since the latter's' high weight and the large fixed wheelbase apparently caused a high degree of wear to the track. They therefore sold all 49 units to the EST. After its founding in 1938, the SNCF took over all 90 locomotives, which after different temporary numbering schemes were given the road numbers 241 A 1-41 (EST locomotives in the original sequence) and 241 A 42-90 (former ÉTAT units in an altered sequence). The SNCF used these locomotives until their retirement in the years 1960 to 1965 mainly between Paris and Strasbourg as well as Paris and Basle. Two examples remain preserved: road number 241 A 1 at the Mulhouse Railroad Museum and road number 241 A 65 in operational condition in Switzerland.





FUROPE

AFRIQUE





39243 EST Class 13 Express Train Steam Locomotive

Prototype: French East Railroad (EST) class 13 (241-A) heavy express train steam locomotive with a tender. Version as a locomotive for the Simplon Orient Express. Changes to the smoke deflectors specific to the type and dual headlights with one lamp above and one lamp below. Road number 241 A 002. The locomotive looks as it did around 1933.

Model: The locomotive has an mfx+ digital decoder and extensive light and sound functions. It also has controlled high-efficiency propulsion with a flywheel, mounted in the boiler. 4 axles powered. Traction tires. The locomotive and tender are constructed mostly of metal. The model has a factory-installed 72270 smoke unit. The dual headlights on the locomotive and tender change over with the direction of travel. They and the built-in smoke unit will work in conventional operation and can be controlled digitally. There is also cab lighting that can be controlled digitally. Maintenance-free warm white LEDs are used for lighting. There is an adjustable coupling with a guide mechanism between the locomotive and tender. The rear of the tender has a close coupler in an NEM pocket with a guide mechanism. The minimum radius for operation is 437.5 mm / 17-1/4". Brake hoses, heating lines, and imitation prototype couplers are included. Length over the buffers 30.4 cm / 12".

Two express train passenger car sets for the Simplon Orient Express are being offered under item numbers 42790 and 42791 in the Märklin H0 assortment.



Realized with a headlight system as it formerly was

Highlights:

- Tooling changes for the version as the French East Railroad (EST) class 13.
- Cab lighting can be controlled digitally.
- Equipped with a factory-installed smoke unit.

This model can be found in a DC version in the Trix HO assortment under item number 22913.

Digital Functions	CU MS MS 2	CST-3	CS2-3
Headlight(s)			Replenishing fuel
Smoke generator			Replenishing fuel
Steam locomotive op. sounds		П	Replenishing fuel
Locomotive whistle			Sanding
Direct control			Conductor's Whistle
Sound of squealing brakes off		П	Safety Valve
Engineer's cab lighting			"Switcher Double ""A"" Light"
Whistle for switching maneuver			Switching maneuver
Light Function1		П	Sound of Couplers Engaging
Letting off Steam			
Sound of coal being shoveled			
Tipping grate		П	
Air Pump			
Water Pump			
Injectors			
Rail Joints			

Very detailed realization of the model as a series variation of the EST

MAR





TST PAL

15

191----

쿦

-

241-002

42790 "Simplon Orient Express" Express Train Passenger Car Set 1

Prototype: 5 different express train passenger cars of different types painted and lettered for the Compagnie Internationale des Wagons-Lits et des Grands Express Européens (CIWL) / International Sleeping Car Company, for the Simplon Orient Express. Included are 2 four-axle baggage cars, 1 six-axle dining car, 2 four-axle sleeping cars, each in a steel blue paint scheme. The cars look as they did at the beginning of the Thirties.

Model: The models are finely constructed with many separately applied details. The interiors are done in different colors. The cars have different car numbers. One baggage car has a factory-installed mfx digital decoder, for controlling light and sound functions as well as red marker lights. Retracted diaphragms with walkover plates folded up are included for end cars in the set. Only a close coupler in a standard coupler pocket is installed at each of these ends of the end cars. The doors on the baggage cars can be opened. All of the cars have factory-installed LED interior lighting and factory-installed current-conducting close couplers that can be uncoupled. Table lamps in the dining car are lighted and together with the interior lighting and the red marker lights will work in conventional operation and can be controlled digitally. The current-conducting close

couplers can be replaced by current-conducting fixed drawbars included in the set. There is a pickup shoe for current pickup on one baggage car. Total length over the buffers 117.5 cm / 46-1/4".

This car set can be found in a DC version in the Trix H0 assortment under item number 23219.

Digital Functions	CU MS MS 2 CS1 CS2-3
Interior lights	
Marker light(s)	
Load area door	
Loading	
Operating Sounds 1	
Dialog	
Operating Sounds 2	
Snoring	
Conductor	





The red marker lights can be controlled digitally



See page 31 for age information, and warnings.



₩ II *** 1**¹⁵ +

42791 "Simplon Orient Express" Express Train Passenger Car Set 2

42791

Prototype: 3 different four-axle sleeping cars painted and lettered for the Compagnie Internationale des Wagons-Lits et des Grands Express Européens (CIWL) / International Sleeping Car Company, for the Simplon Orient Express. Each in a steel blue paint scheme. The cars look as they did at the beginning of the Thirties.

Model: The models are finely constructed with many separately applied details. The cars have different car numbers. All of the cars have factory-installed LED interior lighting and factory-installed current-conducting close couplers that can be uncoupled. The interior lighting is powered by a pickup shoe on one baggage car in the 42790 car set. The current-conducting close couplers can be replaced by current-conducting fixed drawbars included in the set.

Total length over the buffers 72.7 cm / 28-5/8".


42791

This express train passenger car set serves to lengthen the 42790 express train passenger car set. The interior lighting can only be operated in conjunction with the 42790 set.

This car set can be found in a DC version in the Trix H0 assortment under item number 23220.







42790

42790

Attention! Catenary Work

39940 Two-Way Unimog with a Catenary Installation Car

Prototype: DB Railroad Construction Group, Inc., German Railroad, Inc. (DB AG), two-way Unimog with a sliding frame and a catenary installation car. Unimog Type 1650. Catenary installation car as a barrier car. Used to install catenary systems. The unit looks as it did around 2017.

Model: The unit has an mfx+ digital decoder and extensive sound functions. It also has controlled high-efficiency propulsion installed in the catenary installation car. The unit has a compact design, maintenance-free motor. Both axles of the catenary installation car powered. Triple headlights on the Unimog and dual red marker lights on the catenary installation car change over with the direction of travel, will work in conventional operation, and can be controlled digitally. The headlights in the back and in the front can each be turned off separately in digital operation. The unit has the double "A" light function. The cab lighting and a warning light on the cab can each be controlled separately in digital operation. Maintenance-free LEDs are used for the lighting. Length over the buffers 23 cm / 9-1/16".

Catenary maintenance car with marker lights

Highlights:

 World of Operation mfx+ digital decoder and a variety of light and sound functions included.

This product is a cooperative project with the firm Viessmann Modellspielwaren GmbH.



Digital Functions	CU MS 2 CS2-3 CS2-3	CS2-3
Headlight(s)	Surrounding sounds	
Flashing Warning Light	Dialog	
Locomotive operating sounds	Dialog	
Horn blast 1		
Direct control		
Sound of squealing brakes off		
Rear Headlights off		
Horn blast 2		_
Front Headlights off		
Engineer's cab lighting		
Surrounding Sounds 1		_
Surrounding Sounds 2		
Surrounding Sounds 3		
Dialog		
Dialog		
Dialog		



₩ VI * 15 +

45085 "100 Years of the Swiss National Circus Knie" Flat Car Set

Prototype: Three (3) type Kps two-axle flat cars with a long wheelbase in a brown/black basic paint scheme. All of the flat cars are loaded with circus wagons. Swiss Federal Railways (SBB). The cars look as they did in 2018.

Model: Three (3) circus wagons constructed of metal are included as a load for the flat cars. Stakes for the flat cars are included for mounting on the cars. The circus wagons have new wagon numbers. The flat cars have new car numbers. All of the cars/wagons are individually packaged and there is a master package. Total length over the buffers 47.5 cm / 18-11/16". DC wheelset per car E700580.

Highlights:

✓ 100 Years of the Swiss National Circus Knie.

This flat car set is the ideal add-on to the train set "100 Years of the Swiss National Circus Knie" that can be found under item number 26615 in the Märklin H0 assortment.




KNIE


78

JAHRE | YEARS

mấrklín

HO







∭_ III *** †**15 +

46393 Acid Transport Car with a Brakeman's Platform

Prototype: Acid transport car with a brakeman's platform. Privately owned car painted and lettered for the firm Dansk Svovlsyre- og Superphosphat-Fabrik (Dssf), Hjemsted Frederiksberg, Denmark. Used on the Danish State Railways (DSB). **Model**: The car has a detailed, finely modelled support framework for the acid containers. The car is loaded with acid containers. Length over the buffers 11.3 cm / 4-7/16". DC wheelset E700580. Trix Express wheelset E258259.

IV * 15 +


46165 Type Gbl Boxcar

Sweden

Prototype: Swedish State Railways (SJ) type Gbl boxcar. Based on the former Interchange Type Gl "Dresden". Short version, without a handbrake, brakeman's platform, and brakeman's cab. The car looks as it did around 1970.

Model: The car does have truss rods, and auxiliary running boards. Length over the buffers 13.9 cm / 5-1/2". DC wheelset E700580.

Truss rods and auxiliary running boards included





₩ VI *** 1**^{15 +}

47101 Type Rilnss Sliding Tarp Car

Prototype: Luxembourg State Railways (CFL) type Rilnss 4-axle sliding tarp car with a bluish gray tarp, assigned to the freight service CFL Cargo. European standard design with a length of 19.90 meters / 65 feet 3-7/16 inches. Version with rectangular buffers.

Model: The car has type Y 25 trucks. It also has a metal insert for good running characteristics. The underbody detailing is specific to the car. The car has many separately applied details. The car is modelled with a closed tarp. Length over the buffers 22.9 cm / 9". DC wheel set E700580.





₩ Mfx DCC (() ♣ ₩ VI * †15 +

36209 Class 380 Electric Locomotive

Prototype: Czech State Railroad (ČD) class 380 (Škoda Type 109 E) electric locomotive. Road number 380 001-8.

Model: This electric locomotive is constructed of metal and includes an mfx digital decoder and extensive sound functions. It also has a special motor, centrally mounted. 4 axles powered by means of cardan shafts. Traction tires. Triple headlights and dual red marker lights change over with the direction of travel, will work in conventional operation, and can be controlled digitally. The headlights at Locomotive End 2 and 1 can be turned off separately in digital operation. When the headlights at both ends are turned off, then the "Double ,A' Light" function is on at both ends. Warm white and red LEDs are used for the lighting. There are 2 mechanically working pantographs (no power pickup from catenary). Length over the buffers approximately 20.7 cm / 8-1/8".

Highlights:

- Locomotive includes an mfx decoder and a variety of sound functions.
- Couplers include a guide mechanism.

This model can be found in a DC version in the Trix H0 assortment under item number 22298.

Delivery scheduled for 2020.





Digital Functions	CU MS MS 2 CS1 CS2-3
Headlight(s)	
Station Announcements	
Electric locomotive op. sounds	
Horn	
Direct control	
Sound of squealing brakes off	
Headlight(s): Cab2 End	
Whistle for switching maneuver	
Headlight(s): Cab1 End	
Doors Closing	
Blower motors	
Conductor's Whistle	
Brake Compressor	
Letting off Air	
Sanding	
Coupler sounds	



Accessories

mfx DCC ***∱**15 +

55017 RC3 Radio Hand Controller

This is a radio hand controller for wireless remote control of locomotives and working items using the CS 2 and CS 3 central units. This device can also be used for large layouts due to its wide range. The graphic display has a very high contrast and is very readable even in direct sunshine. There is also backlighting for operation at dawn and dusk and at night. Two (2) different locomotives or powered units can be controlled at the same time, and they can be called up with the CS. Sixteen (16) or thirty-two (32) functions can be controlled, depending on the configuration of the CS 2 or CS 3. Up to 4,095 turnouts or signals can be controlled. This device can be updated with the RC3 Radio Receiver and the CS 3. Three (3) AA batteries are required for operation. They are not included with this device. A 55057 RC3 Radio Receiver is required for connection to the CS 2 / CS 3. This is not included with the RC3 Radio Hand Controller. Size 185 x 80 x 35 mm / 7-1/4" x 3-1/8" x 1-3/8".

Also suitable for other scales whose locomotives are controlled digitally with the CS 2 / CS 3. This unit enables wireless control by means of radio technology.



mfx DCC ***†**15 +

55057 RC3 Radio Receiver

This is a radio receiver for the wireless 55017 RC3 Sender. In digital operation, it can be connected with the CAN Bus cable on it to the CS 2 and CS 3. A maximum of eight (8) 55017 RC3 Sender units can be assigned. The RC3 Radio Receiver can be updated with the CS 3. Size $68 \times 78 \times 20 \text{ mm} / 2$ -11/16" x 3-1/16" x 13/16".

Also suitable for other scales whose locomotives are controlled digitally with the CS 2 / CS 3. **This unit enables wireless control by means of radio technology.**



MHI Exclusive Model

Schuco Construction Machine Model of a Liebherr A922 Rail Mobile Excavator in 1/87 Scale

At construction sites, Liebherr two-way excavators stand for power and speed. These machines deliver the highest level of performance on a daily basis. The A 922 Rail Litronic can be used as a two-way excavator either on roads or on railroad rails. The chassis for work on railroad rails is mounted on both ends of the undercarriage.

This Schuco model is completely new tooling and is constructed of metal with plastic parts. The excavator is fully movable, the upper carriage rotates, and the chassis for work on railroad rails can be folded up, so that the unit can be used on railroad rails as well as on roads.

This model is being produced exclusively for the MHI and is lettered for the firm "LEONHARD WEISS". The model in 1/87 scale is about 100 mm / 3-15/16" long, 31.5 mm / 1-1/4" wide, and 34.5 mm / 1-3/8" high, and weighs about 120 grams / 4.23 ounces.





.....

48619 Märklin Start up Club – Annual Car for 2019

Prototype: German Federal Railroad (DB) type Kbs stake car.

Model: The stake car has a new car number. It has 18 fixed stakes. It also has Relex couplers.

Length over the buffers 11.5 cm / 4-1/2". DC wheelset E700580. Included are 12 short STAEDTLER colored pencils, a STAEDTLER rasoplast eraser, as well as a STAEDTLER plastic pencil sharpener (plastic pencil sharpener may vary in color). The colored pencils serve as a car load.

A great product, ideal for children getting started in school, and it can combined as desired with the products from the Märklin Start up assortment.

Märklin Magazin Annual Car

Highlights:

- Car includes school items.
- Colored pencils serve as a load.
- A great product for children to get started in school.

An annual model for members of the Märklin Start up Club and Märklin Insider.

One-time series.





IV * 15 +

48519 Märklin Magazin Annual Car in H0 for 2019

Prototype: Four-axle pressurized gas tank car with a heat shield and a brakeman's platform. Privately owned car for the Märklin Magazin, used on the German Federal Railroad (DB). The car looks as it did around 1990.

Model: The car has a detailed partially open frame. The side sills are a "U" shaped profile with cable eyelets. The trucks are based on a Minden-Dorstfeld design. The tank has a heat shield. The brakeman's platform is separately applied. Length over the buffers 14.6 cm / 5-3/4". DC wheelset E700580. Trix Express wheelset E33357811. 

mấrklín

Stars der Modellbahn

MÄRKLÍN START UP CLUB

80829 Märklin Magazin Annual Car in Z Gauge for 2019

Prototype: Type E 037 2-axle gondola, as a privately owned car for the Märklin Magazin, used on the German Federal Railroad (DB). The car looks as it did around 1990.

Model: The car body is made of highly detailed and finely imprinted plastic. The car has black nickel-plated solid wheels. Length over the buffers 46 mm / 1-13/16".

One-time series. Continuation of the popular MM car series.



One-time series

This model is being produced in a one-time series only for the Märklin Dealer Initiative (MHI). 5 years warranty on all MHI/Exclusiv items and club items (Märklin Insider and Trix Club) starting in 2012. See page 31 for warranty terms, age information, and warnings.

"Commuter Service" Train Set

IV **15 +

81356 "Commuter Service" Train Set



Prototype: One (1) German Federal Railroad (DB) class 141 electric locomotive with 5-light headlights / marker lights, multiple forced air vents with vertical fins, and a continuous rain gutter. One (1) type Bnzb 725 "Silberling" / "Silver Coins" commuter car, 2nd class, one (1) type ABnzb 704 "Silberling" / "Silver Coins" commuter car, 1st/2nd class, and one (1) "Silberling" / "Silver Coins" commuter cab control car, 2nd class, with an engineer's cab. All of the units look as they did in Era IV. **Model**: The locomotive has a motor with a bell-shaped armature. All axles powered. Maintenance-free LEDs are used for the lighting. The 3-light headlights / marker lights change over red/white with the direction of travel. The "Silberling" / "Silver Coins" cab control car has 3-light headlights / marker lights that change over automatically red/white with the direction of travel. The locomotive and cars are in a special version and are not available separately. Train length approximately 435 mm / 13-3/16".

One-time series.

Highlights:

Locomotive includes a motor with a bell-shaped armature.











This model is being produced in a one-time series only for the Märklin Dealer Initiative (MHI). 5 years warranty on all MHI/Exclusiv items and club items (Märklin Insider and Trix Club) starting in 2012. See page 31 for warranty terms, age information, and warnings.

MHI Exclusive









₩ V * 15 +

88636 Class 1100 Diesel Lokomotive

Prototype: Swedish privately owned railroad TÅGAB class TMY. Former Danish class MY 1100. American Great Northern paint scheme.

Model: The locomotive has a motor with a bell-shaped armature. Both trucks powered. New prototypical trucks. The locomotive has white LED headlights that change over with the direction of travel. It also has dark wheel treads. The body is made of metal-impregnated plastic. Length over the buffers 88 mm / 3-1/2".





Highlights:

- Motor with a bell-shaped armature.
- New prototypical trucks.



Accessories

*15+

89023 Vehicle Set

Contents: 5-part vehicle set consisting of: 1 x weathered truck for a former Göppingen brewery, 1 x weathered com-

pany truck for Gebr. Märklin & Cie, 1 x Kälble tractor machine, 1 x forklift, and 1 x gravel truck.

All of the vehicles are constructed of metal and can be used in many eras.





MÄRKLIN

S E I T 1 9 6 9

THIS IS MORE THAN A MODEL RAILROAD. THIS IS THE FUTURE OF MÄRKLIN 1.

1

Fifty years ago, Märklin put 1 Gauge on the market and on the track. Now the time is right to emphasize the demand for technological perfection and maximum esthetics of our design masterpieces in the future with a new presence. For where you see Märklin 1, there is first class quality present. Furthermore, you can experience this – in each individual model such as the Swiss Crocodile as well as in the total brand identity.

A Gigantic Beauty

🛤 mfx DCC 🕪 🔩 🛣 VI 👬 15 +


55082 Class 241-A Steam Locomotive

The mighty class 241 A steam locomotive appeared on France's rails at the start of the Thirties. In the "golden" period of travel before World War II, it pulled heavy express trains between Paris and the Atlantic harbors of Cherbourg and Le Havre as well as between Paris and Basle. The latter assignment also included the famous Arlberg Orient Express. After the end of the war, it ran until 1965 mainly between Paris and Strasbourg as well as Paris and Basle. The class 241 A 1 remains preserved at the Mulhouse Railroad Museum as well as in Switzerland as road number 241 A 65, the largest operational steam locomotive in Europe.

Prototype: Class 241-A heavy express train steam locomotive with a tender. Version as a class 241-A-65 museum locomotive as it looked on the French State Railways (SNCF). The locomotive looks as it currently does in operating condition stationed at the Full-Reuenthal Depot in Switzerland.

Model: The locomotive is completely new tooling and is constructed of metal. It has a frame, superstructure with boiler, and cab constructed of die-cast zinc. Other separately applied parts are mostly constructed of brass. This is a highly detailed model with many separately applied parts and a detailed engineer's cab. The sand hatch can be opened as can the smoke box door with central locking. The cab doors and much more can be opened. The locomotive has an mfx digital decoder with 32 functions, controlled high efficiency propulsion, and a sound generator with operating sounds synchronized with the wheels as well as extensive sound functions. The locomotive has a built-in buffer capacitor. All driving axles powered. The locomotive has a built-in smoke unit with smoke exhaust

and cylinder steam synchronized with the wheels and a steam whistle. The locomotive has running gear lights and triple headlights with a light color correct for the era and that change over with the direction of travel. The headlights will work in conventional operation and can be controlled digitally. Maintenance-free, warm white LEDs are used for the lighting. The locomotive has a red marker light that can be controlled. The locomotive has cab lighting and multi-colored firebox lighting (flickering). The valve gear switchover is in 3 steps (forward, reverse, continuous operation). Minimum radius for operation 1,020 mm / 40-3/16". Length over the buffers 83.8 cm / 33". Weight approximately 8.2 kilograms / 18 pounds 1 ounce.










See page 31 for age information, and warnings.



Digital Functions	CU	MS 2	CS1	CS2-3		CS2-3
Headlight(s)					Marker light(s)	
Smoke generator			Т	T	Whistle for switching maneuver	
Steam locomotive op. sounds					Conductor's Whistle	
Locomotive whistle			T		Letting off Steam	
Telex coupler on the rear			Т	T	Whistle for switching maneuver	
Engineer's cab lighting			T		Station Announcements	
Sanding			T	T	Safety Valve	
Running gear lights			T	T	"Switcher Double ""A"" Light"	
Direct control			T	T	Special sound function	
Sound of squealing brakes off			T		Replenishing fuel	
Sound of coal being shoveled			T	T	Replenishing fuel	
Tipping grate			T	T	Replenishing fuel	
Air Pump			T		Special sound function	
Injectors			T		Conductor – departure	
Water Pump					Telex coupler on the front	
Special light function					Rail Joints	



Please Unfold for the Real Size!

Highlights:

- Completely new tooling.
- Highly detailed full metal construction.
- Frame, superstructure, boiler, etc. constructed of die-cast zinc, separately applied parts constructed of brass.
- ✓ New decoder generation with a current buffer and 32 functions.
- Smoke unit with smoke exhaust and cylinder steam synchronized with the wheels and a steam whistle.
- Load-controlled operating sounds synchronized with the wheels.
- Two-color firebox lighting flickering.
- Cab lighting.
- mfx decoder for operation with AC power, DC power, Märklin Digital, and DCC.
- Valve gear switchover (forward, reverse, continuous operation) in 3 steps with a servomotor.

(∭) DCC (() ↓ ↓ ↓ II * ↑15 +

39047 Class 42 Steam Locomotive

Prototype: German State Railroad (DR) class 42 heavy steam freight locomotive with a type 2'2'T30 tub-style tender, in a camouflage paint scheme. With standard design Witte smoke deflectors, pilot truck wheel set with solid wheels, both lower headlights in the front of the locomotive built into - Prototypical tooling changes for the version as a German the cylinder block. No smokebox access step below the smokebox door. Locomotive road number 42 507. The locomotive looks as it did around 1944.

Model: The locomotive has an mfx+ digital decoder and extensive sound functions. It also has controlled high-efficiency propulsion with a flywheel, mounted in the boiler. 5 axles powered. Traction tires. The locomotive and the tub-style tender are constructed mostly of metal. A 7226 smoke unit can be installed in the locomotive. The double headlights change over with the direction of travel. They and the smoke unit that can be installed in the locomotive will work in conventional operation and can be controlled digitally. The cab lighting can be controlled in digital operation. Maintenance-free warm white LEDs are used for the lighting. There is a close coupling with a guide mechanism between the locomotive and tender. The rear of the tender and the front of the locomotive have close couplers with NEM pockets and guide mechanisms. The minimum radius for operation is 360 mm / 14-3/16". Protective piston sleeves, brake hoses, and imitation prototype couplers are included. Length over the buffers 26.4 cm / 10-3/8".

Hiahliahts:

42 506

- Delivered with a collector display case and a certificate of authenticity.
- State Railroad locomotive.
- Frost protection cladding on the air pump and lubrication lines included.
- Special model only available in the Märklin Stores (Germany: Mainz, Essen, Stuttgart, Neustadt/Donau, Mühlheim/Main, Munich, Hamburg. Netherlands: Utrecht. Italy: Bergamo. Japan: Osaka).

Limited edition. Exclusive series in 2019 for Märklin Stores.

Digital Functions	MS CU	MS 2 CS1	CS2-3		CS2-3
Headlight(s)				Sanding	
Smoke generator contact				Replenishing fuel	
Steam locomotive op. sounds				Generator Sounds	
Locomotive whistle				Generator Sounds	
Direct control				Sound of Couplers Engaging	
Sound of squealing brakes off		TT		"Switcher Double ""A"" Light"	
Engineer's cab lighting			T	Ť	
Whistle for switching maneuver		T			
Letting off Steam		T			
Sound of coal being shoveled					
Tipping grate		T			
Air Pump		T			
Water Pump					
Injectors		T			
Replenishing fuel					
Rail Joints					

North State

Märklin Store Car for 2019

<u>₩</u> II *** 1**¹⁵ +

45088 "Airplane Transport" Pair of Flat Cars

Prototype: One (1) type Sm Augsburg flat car with a long wheelbase, and one (1) type H Regensburg flat car with a short wheelbase and a brakeman's cab. Both cars painted and lettered for the German State Railroad (DR). One Messerschmitt BF 109 airplane, disassembled for transport by rail. The units look as they did at the start of the Forties.

Model: The flat car with a long wheelbase has a load frame for transporting the airplane's fuselage. The flat car with a short wheelbase and a brakeman's platform with a brakeman's cab has a load frame for transporting the airplane's two wings. One (1) model of an airplane (Busch) is included. The fuselage and the wings are preassembled and secured with load frames. Total length over the buffers 27.4 cm / 10-3/4". DC wheelset per car E700580.

Highlights:

- Airplane model extensively painted.
- Airplane fuselage and wings can be put together to make a complete model.

Limited edition. Exclusive series in 2019 for Märklin Stores.

HO



Index to the Item Numbers

Item	Page	Item	Page
36209	21	49969	9
37068	6	80829	23
39047	30	81356	24
39213	8	88636	26
39243	13	89023	26
39902	4	55017	22
39940	18	55057	22
42790	16	55082	28
42791	17		
45085	19		
45088	31		
46165	20		
46393	20		
47101	20		
48063	5		
48519	23		
48619	23		





Märklin MHI Guarantee conditions

When you buy these Märklin MHI products (these products are identified with the pictogram), the firm Gebr. Märklin & Cie. GmbH will also grant you independent of the legal, national warranty rights available to you in regard to your Märklin MHI specialty dealer as your contracting partner or your rights from product liability a manufacturer's warranty of 60 months from the date of purchase under the terms given below. This allows you independent of the location of the purchase the possibility to claim defects or malfunctions directly from the firm of Märklin as the manufacturer of the product. The Märklin manufacturer's warranty only applies to the technology of the models. Visual defects or incomplete products can be claimed within the framework of the warranty obligations of the seller of the product.

Warranty Conditions

This warranty applies to Märklin assortment products and individual parts that are purchased by a Märklin MHI specialty dealer worldwide. Either the warranty form filled out in full by the Märklin MHI specialty dealer or the purchase receipt will serve as proof of purchase. We therefore recommend that this warranty form should be kept safe along with the purchase receipt. Contents of the Warranty / Exclusions: This warranty includes as selected by the manufacturer correction of any possible defects at no charge or replacement of defective parts at no charge that can be proven to result from design, manufacturing, or material defects, including service performed that is linked to this situation. Other claims outside of the manufacturer's warranty are excluded.

The terms of the warranty do not apply

- In the case of malfunctioning of the product due to wear and tear or in the case of parts that wear out in normal use.
- If the installation of certain electronic elements contrary to the manufacturer's specifications was carried out by individuals not authorized to do such installations.
- In the case of use of the product for a purpose other than that specified by the manufacturer.
- If the references and notes from the manufacturer in the operating instructions were not followed.
- Any and all claims arising from the warranty implied or otherwise or replacement for damages are excluded, if other makes of parts not authorized

by Märklin have been installed in Märklin products, and have hereby caused malfunctions or damages. The same applies to conversions that were carried out by neither by Märklin nor by repair centers authorized by Märklin. The irrefutable assumption that the aforementioned non-Märklin parts or conversions are the cause for the malfunction or damages works fundamentally in Märklin's favor.

 The warranty period is not extended by repair or replacement of the product covered under warranty. Warranty claims can be submitted directly to the seller or by sending the claimed item/part together with the warranty card or the proof of purchase and a summary of the defects directly to the firm Märklin. In accepting the product for repair, Märklin and the seller assume no liability for data or settings stored on the product by the consumer. Warranty claims sent shipping collect cannot be accepted.

Our address: Gebr. Märklin & Cie. GmbH • Reparatur-Service Stuttgarter Straße 55 - 57 • 73033 Göppingen • Germany E-mail: service@maerklin.de • Internet: www.maerklin.de

Age Information and Warnings.





The MEGA family event in Göppingen. More information at www.maerklin.de

> Gebr. Märklin & Cie. GmbH Stuttgarter Straße 55–57 73033 Göppingen Germany www.maerklin.de

Service: Telephone: 650-569-1318 E-mail: digital@marklin.com

We reserve the right to make changes and delivery is not guaranteed. Pricing, data, and measurements may vary. We are not liable for mistakes and printing errors. Prices are current as of the print date for this catalog – we reserve the right to change prices between years – prices are in effect until the release of the next price list / next catalog.

Some of the images are hand samples, retouched images, and renderings. The regular production models may vary in details from the models shown.

If these edition of the presentation book does not have prices, please ask your authorized dealers for the current price list.





Märklin fulfills the requirements for a quality management system according to the ISO 9001 Standard. This is regularly checked and certified by the TÜV Süd testing organization. You thereby have the assurance of buying a quality product of a certified firm.

All rights reserved. Copying in whole or part prohibited. © Copyright by Gebr. Märklin & Cie. GmbH.

Printed in Germany

336 057 - 04 2019



Visit us: www.facebook.com/maerklin Please visit our LGB Facebook page too: www.facebook.com/LGB